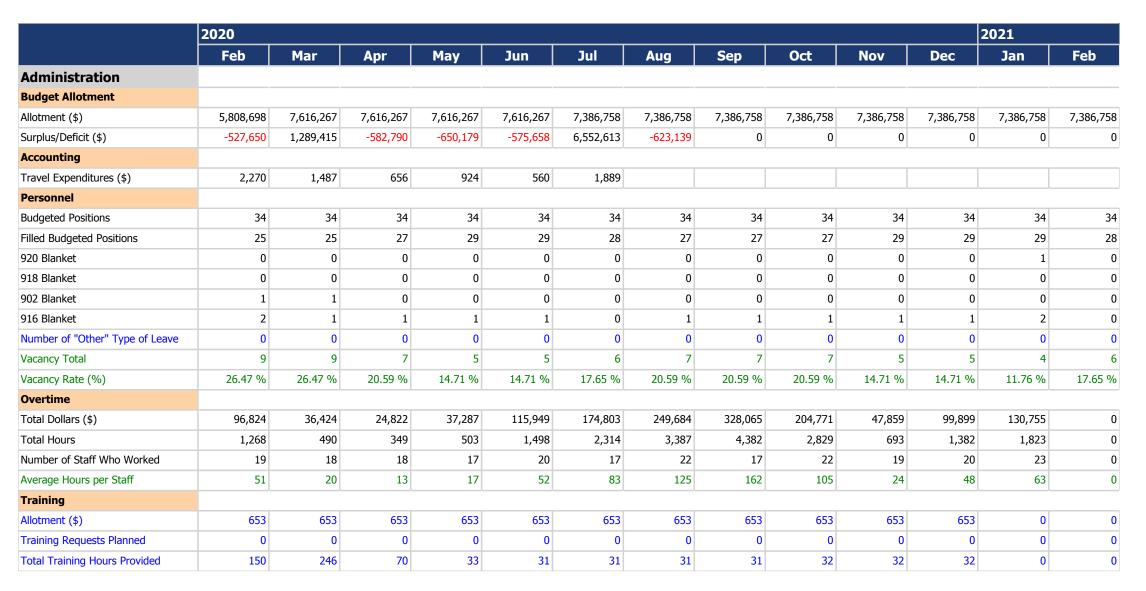


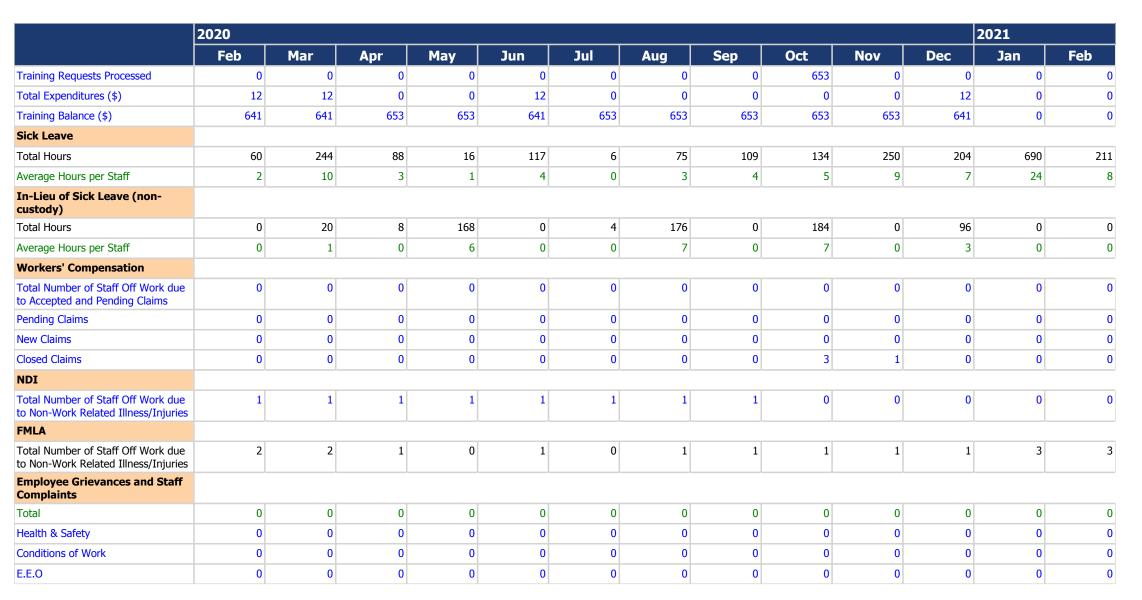
COMPSTAT DJJ Statistical Report - 13 Month Data Analysis 13 Month as of 05-06-2021

Location(s): Pine Grove Youth Conservation Camp

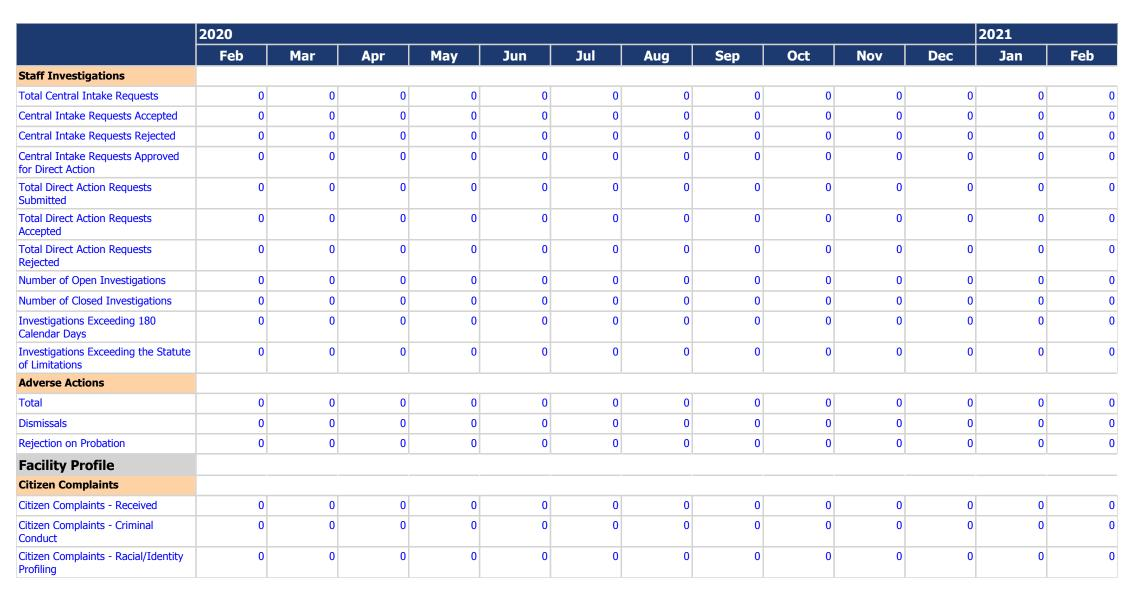










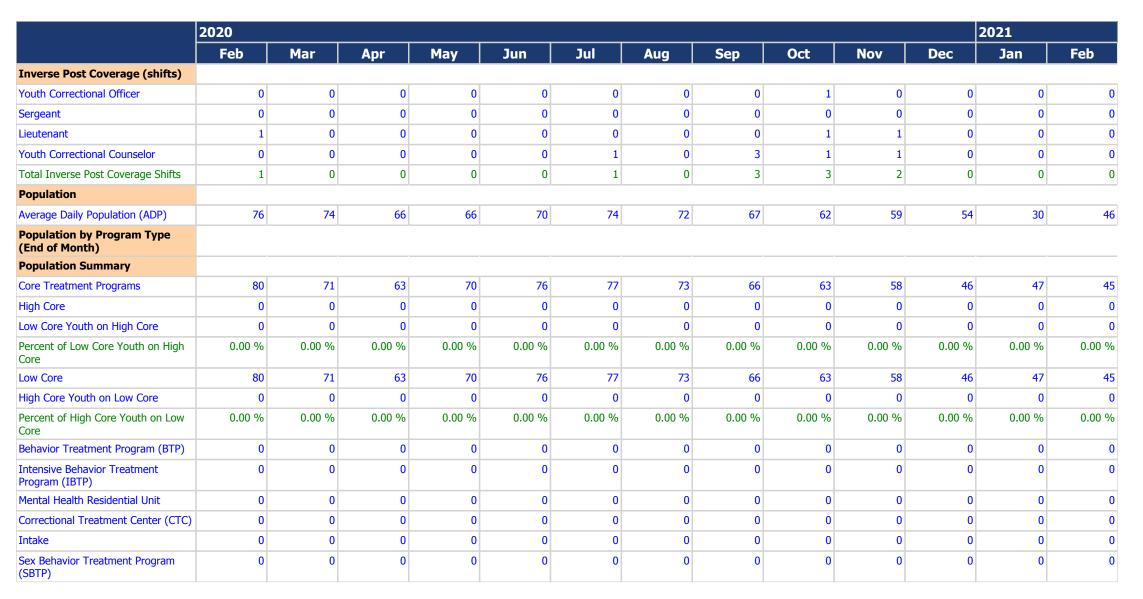






COMPSTAT DJJ Statistical Report - 13 Month Data Analysis 13 Month as of 05-06-2021

Location(s): Pine Grove Youth Conservation Camp







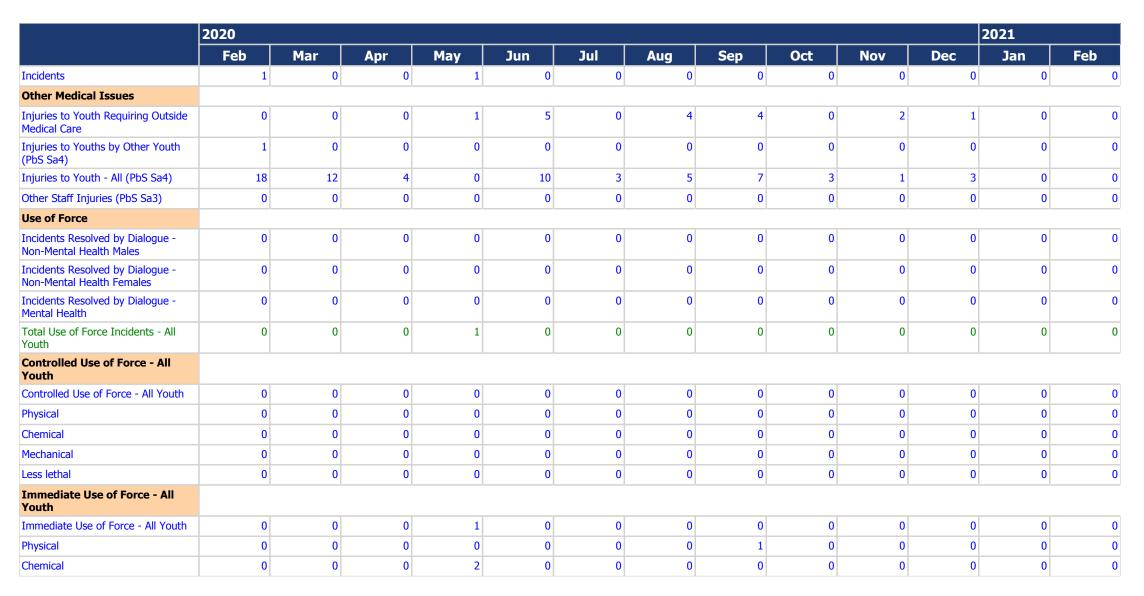
	2020											2021	
	Feb	Mar	Apr	May	Jun	Jul	Aug	Sep	Oct	Nov	Dec	Jan	Feb
Average Age (End of month)	20	20	20	20	20	20	20	20	20	21	20	20	20
16 and Under	0	0	0	0	0	0	0	0	0	0	0	0	0
17	0	0	0	0	0	1	1	1	1	0	0	0	0
18	24	20	24	26	26	22	17	18	15	9	7	5	4
19	17	14	11	14	17	21	24	20	20	23	20	22	24
20	19	20	14	13	14	15	11	9	10	12	11	10	8
21 and Over	20	17	14	17	19	18	20	18	17	14	8	10	9
Average Length of Stay (In Months)	7	11	24	14	15	10	10	32	6	14	10	0	29
Youth Housed in the Division of Adult Institutions (DAI)	0	0	0	0	0	0	0	0	0	0	0	0	0
Facility Operations													
Reports and Notices													
Late Victim Notification Letters	0	0	0	0	0	0	0	0	0	0	0	0	0
Missed Victim Notification Letters	0	0	0	0	0	0	0	0	0	0	0	0	0
Late Law Enforcement Notification Letters (LEN)	0	0	0	0	0	0	0	0	0	0	0	0	0
Annual Review hearings beyond 12 Months	0	0	0	0	0	2	2	0	5	0	0	0	0
Annual Review hearings beyond 15 Months	0	0	0	0	0	2	0	0	0	0	0	0	0
Initial Hearings Beyond 45 Days (Clinics Only)	0	0	0	0	0	2	0	0	0	0	0	0	0
Incidents													
Incidents: Batteries on Staff Without a Weapon (PbS Sa12)				^									
Youth involved	0	0	0	0	1	0	0	0	0	0	0	0	0
Incidents	0	0	0	0	1	0	0	0	0	0	0	0	0





	2020											2021	
	Feb	Mar	Apr	May	Jun	Jul	Aug	Sep	Oct	Nov	Dec	Jan	Feb
Incidents: Batteries on Staff With a Weapon (PbS Sa12)													
Youth involved	0	0	0	0	0	0	0	0	0	0	0	0	
Incidents	0	0	0	0	0	0	0	0	0	0	0	0	
Incidents: Gassings (PbS Sa12)													
Youth involved	0	0	0	0	0	0	0	0	0	0	0	0	
incidents	0	0	0	0	0	0	0	0	0	0	0	0	
Incidents: Injuries to Staff (PbS Sa3)		· · · · ·									· · · · · ·		
Youth involved	0	0	0	0	0	0	0	0	0	0	0	0	
incidents	0	0	0	0	0	0	0	0	0	0	0	0	
Incidents: Injuries to Youth													
Staff Involved	0	0	0	0	0	0	0	0	0	0	0	0	
incidents	0	0	0	0	0	0	0	0	0	0	0	0	
Incidents: Batteries on Youth (PbS Sa11)		· · · · · ·									· · · · · ·		
Youth involved	0	0	0	0	0	0	0	0	0	0	0	0	
incidents	0	0	0	0	0	0	0	0	0	0	0	0	
Incidents: Group Disturbances (PbS Sa11)													
outh involved	0	0	0	0	0	0	0	0	0	0	0	0	
incidents	0	0	0	0	0	0	0	0	0	0	0	0	
Incidents: Forced Sexual Acts													
outh involved	0	0	0	0	0	0	0	0	0	0	0	0	
ncidents	0	0	0	0	0	0	0	0	0	0	0	0	
ncidents: Physical Altercations Mutual Combat) (PbS Sa11)													
Youth involved	2	0	0	7	0	0	0	0	0	0	0	0	









	2020											2021	
	Feb	Mar	Apr	May	Jun	Jul	Aug	Sep	Oct	Nov	Dec	Jan	Feb
Mechanical	0	0	0	0	0	0	0	0	0	0	0	0	0
Less lethal	0	0	0	0	0	0	0	0	0	0	0	0	0
Total Use of Force Incidents - Mental Health Youths													
Total Use of Force Incidents - Mental Health Youths	0	0	0	0	0	0	0	0	0	0	0	0	0
Controlled Use of Force - Mental Health Youth													
Controlled Use of Force - Mental Health Youth	0	0	0	0	0	0	0	0	0	0	0	0	0
Physical	0	0	0	0	0	0	0	0	0	0	0	0	0
Chemical	0	0	0	0	0	0	0	0	0	0	0	0	0
Mechanical	0	0	0	0	0	0	0	0	0	0	0	0	0
Less lethal	0	0	0	0	0	0	0	0	0	0	0	0	0
Immediate Use of Force - Mental Health Youth													
Immediate Use of Force - Mental Health Youth	0	0	0	0	0	0	0	0	0	0	0	0	0
Physical	0	0	0	0	0	0	0	0	0	0	0	0	0
Chemical	0	0	0	0	0	0	0	0	0	0	0	0	0
Mechanical	0	0	0	0	0	0	0	0	0	0	0	0	0
Less lethal	0	0	0	0	0	0	0	0	0	0	0	0	0
Use of Force Committees held	0	0	0	0	0	0	0	0	0	0	0	0	0
Use of Force incidents reviewed at facility	0	0	0	0	0	0	0	0	0	0	0	0	0
Use of Force incidents reviewed by Central Office	0	0	0	0	0	0	0	0	0	0	0	0	0
Contraband													
Weapons	0	0	0	0	0	0	0	0	0	0	0	0	0





	2020											2021	
	Feb	Mar	Apr	May	Jun	Jul	Aug	Sep	Oct	Nov	Dec	Jan	Feb
Drugs	20	15	2	3	0	14	3	0	0	0	4	11	
Other contraband	4	8	8	23	0	11	2	0	0	0	3	1	
Lost Keys or Tools	0	0	0	0	0	0	0	0	0	0	0	0	
Disciplinary Incidents													
Pending court cases	3	0	0	0	0	0	0	0	0	0	0	0	
Escapes	0	0	0	0	0	0	0	0	2	0	0	0	
Attempted escapes	0	0	0	0	0	0	0	0	0	0	0	0	
Program Modifications/Restrictions						· · · ·						··	
Administrative Lockdowns	0	0	0	0	0	0	0	0	0	0	0	0	
Number of days on Lockdown	0	0	0	0	0	0	0	0	0	0	0	0	
Limited Programs (Living Units)	0	0	0	0	0	0	0	0	0	0	0	0	
Number of days on Limited Program	0	0	0	0	0	0	0	0	0	0	0	0	
Health Care													
Number of new admissions to the facility	0	0	0	0	0	0	0	0	0	0	0	0	
Community hospital in-patient admissions	0	0	0	0	0	0	0	0	0	0	0	0	
Community Hospital In-Patient Days	0	0	0	0	0	0	0	0	0	0	0	0	
New arrivals provided medical, dental, mental health screening within 24 hours (PbS H2-H4)	0	0	0	0	0	0	0	0	0	0	0	0	
Complete physical exam within 7 days	0	0	0	0	0	0	0	0	0	0	0	0	
Complete Mental Health Exam Within Seven Days	0	0	0	0	0	0	0	0	0	0	0	0	
New arrivals receive dental exam within 14 days	0	0	0	0	0	0	0	0	0	0	0	0	
Routine off-site medical care	1	0	0	0	0	1	0	2	1	3	0	0	





	2020											2021	
	Feb	Mar	Apr	May	Jun	Jul	Aug	Sep	Oct	Nov	Dec	Jan	Feb
Health Intake Screening Within One Hour	0	0	0	0	0	0	0	0	0	0	3	0	
Mental Health Intake Screening Within One Hour	0	0	0	0	0	0	0	0	0	0	C	0	
Intake Screenings Completed Within One Hour	0	0	0	0	0	0	0	0	0	0	C	0	
Intake Screenings Completed Before Youth Were Assigned to a Housing Unit	0	0	0	0	0	0	0	0	0	0	C	0	
Mental Health Issues													
Number of youth in Mental Health programs at end of month	0	0	0	0	0	0	0	0	0	0	C	0	
Youths on psychotropic meds	0	0	0	0	0	0	0	0	0	0	C	0	
Keyhea Cases	0	0	0	0	0	0	0	0	0	0	C	0	
Involuntarily medicated (incidents)	0	0	0	0	0	0	0	0	0	0	C	0	
Suicide Intervention	0	0	0	0	0	0	0	0	0	0	C	0	
Suicide Watch	0	0	0	0	0	0	0	0	0	0	C	0	
Suicide Precaution	0	0	0	0	0	0	0	0	0	0	C	0	
Attempted Suicide - Self Injuries/Behavior/Harm	0	0	0	0	0	0	0	0	0	0	C	0	
Attempted Suicide - Suicidal Behavior	0	0	0	0	0	0	0	0	0	0	C	0	
Suicides	0	0	0	0	0	0	0	0	0	0	C	0	
Facility Programs													
Programs													
Number of high school graduates with work assignments	55	51	54	53	61	59	56	58	58	48	C	0	
Education Services													
Number of high school graduates at facility	55	51	54	53	61	59	56	58	58	48	43	40	3





	2020											2021	
	Feb	Mar	Apr	May	Jun	Jul	Aug	Sep	Oct	Nov	Dec	Jan	Feb
Number with GED certificate	15	10	9	8	7	7	6	6	7	4	4	5	6
Number of all youths eligible for high school	13	12	12	15	15	13	13	9	8	7	6	5	2
Number of youths enrolled in high school	13	12	12	15	15	13	13	9	8	7	6	5	2
Number of high school graduates enrolled in vocational classes	0	0	0	0	0	0	0	0	0	0	0	0	0
High School Graduates Enrolled in CTE Classes	0	0	0	0	0	0	0	0	0	0	0	0	0
Number of students enrolled in college courses	25	24	21	24	2	0	0	0	0	0	0	17	17
Number of vocational program certificates earned	0	0	0	0	0	0	0	0	0	4	1	0	0
Number of CTE Program Certificates	0	0	0	0	0	0	0	0	0	0	0	0	0
Total number of classes scheduled	228	214	161	190	238	28	271	273	281	187	153	134	118
Average daily attendance in classrooms (includes vocational ed)	11	9	7	8	7	2	4	3	3	3	2	2	2
Number of Youth with Increased Math Scores	0	0	0	0	0	0	0	0	0	1	0	0	1
Number of Youth with Increased Reading Scores	0	0	0	0	0	0	0	0	0	0	0	0	1
Classes Cancelled - No Substitute	0	0	0	0	12	0	0	0	4	0	0	0	0
Classes Cancelled - Safety/Security	0	12	11	1	2	0	0	0	0	0	0	0	0
Classes Cancelled - Closed	0	0	0	0	0	0	0	0	0	0	0	0	0
Absence Rate (%)	1	10	9	12	22	30	46	52	26	0	4	37	0
Behavior Management System: Levels												·	
Level A	34	28	25	26	30	31	23	22	24	24	24	0	0
Level B	17	13	9	10	12	15	20	20	8	8	8	0	0
Level C	28	17	14	18	15	14	21	21	5	5	5	0	0





	2020											2021	
	Feb	Mar	Apr	May	Jun	Jul	Aug	Sep	Oct	Nov	Dec	Jan	Feb
Level D	0	13	19	12	20	15	2	2	10	10	10	0	0
Level D Intake	0	0	0	0	0	0	0	0	0	0	0	0	0
Level E Intake	0	0	0	0	0	0	0	0	0	0	0	0	0
Behavior Treatment Program (BTP)													
Level I - Entry	0	0	0	0	0	0	0	0	0	0	0	0	0
Level II - Stabilization	0	0	0	0	0	0	0	0	0	0	0	0	0
Level III - Progress	0	0	0	0	0	0	0	0	0	0	0	0	0
Level IV - Transition	0	0	0	0	0	0	0	0	0	0	0	0	0
Behavior Reinforcement: Positive Checks		`				·			·			· · · · · ·	
Treatment Staff	0	0	0	0	0	0	0	0	0	0	0	0	0
Education Staff	0	0	0	0	0	0	0	0	0	0	0	0	0
Support/Custody Staff	0	0	0	0	0	0	0	0	0	0	0	0	0
Behavior Disciplinary: Negative Checks - All Youth								7					
Level 3 (Serious Misconduct)	26	24	13	25	0	18	11	0	0	0	8	13	12
Level 2 (Intermediate Misconduct)	25	47	66	66	0	43	25	0	0	0	25	12	12
Level 1 (Minor Misconduct)	155	299	380	361	0	128	158	0	0	0	116	117	140
Fact-finding hearings held	1	17	4	15	0	9	8	0	0	0	3	7	0
Disposition hearings held	24	0	21	21	0	18	21	0	0	0	14	17	3
Behavior Disciplinary: Negative Checks - Mental Health Youth													
Level 3 (Serious Misconduct)	0	0	0	0	0	0	0	0	0	0	0	0	0
Level 2 (Intermediate Misconduct)	0	0	0	0	0	0	0	0	0	0	0	0	0
Level 1 (Minor Misconduct)	0	0	0	0	0	0	0	0	0	0	0	0	0
Fact-finding hearings held	0	0	0	0	0	0	0	0	0	0	0	0	0





	2020											2021	
	Feb	Mar	Apr	May	Jun	Jul	Aug	Sep	Oct	Nov	Dec	Jan	Feb
Disposition hearings held	0	0	0	0	0	0	0	0	0	0	0	0	(
IBTM Intervention Groups													
Advanced Practice			A									*	
Groups Scheduled	0	0	0	0	0	0	0	0	0	0	0	0	(
Groups Missed	0	0	0	0	0	0	0	0	0	0	0	0	(
Groups Rescheduled	0	0	0	0	0	0	0	0	0	0	0	0	(
Observations Completed	0	0	0	0	0	0	0	0	0	0	0	0	(
Aggression Interruption Training (AIT)		·`										· · · · · · · · · · · · · · · · · · ·	
Groups Scheduled	0	0	0	1	0	0	0	0	0	0	0	0	(
Groups Missed	0	0	0	0	0	0	0	0	0	0	0	0	(
Groups Rescheduled	0	0	0	0	0	0	0	0	0	0	C	0	(
Observations Completed	0	0	0	0	0	0	0	0	0	0	0	0	(
Counterpoint													
Groups Scheduled	0	0	0	0	0	0	0	0	0	0	C	0	(
Groups Missed	0	0	0	0	0	0	0	0	0	0	0	0	(
Groups Rescheduled	0	0	0	0	0	0	0	0	0	0	0	0	(
Observations Completed	0	0	0	0	0	0	0	0	0	0	0	0	(
Substance Abuse													
Groups Scheduled	6	9	9	8	10	0	0	0	0	0	0	0	(
Groups Missed	0	0	0	0	0	0	0	0	0	0	0	0	(
Groups Rescheduled	0	0	0	1	0	0	0	0	0	0	0	0	(
Observations Completed	0	0	0	0	0	0	0	0	0	0	0	0	(
Intro to Treatment													
Groups Scheduled	0	0	0	0	0	0	0	0	0	0	0	0	(



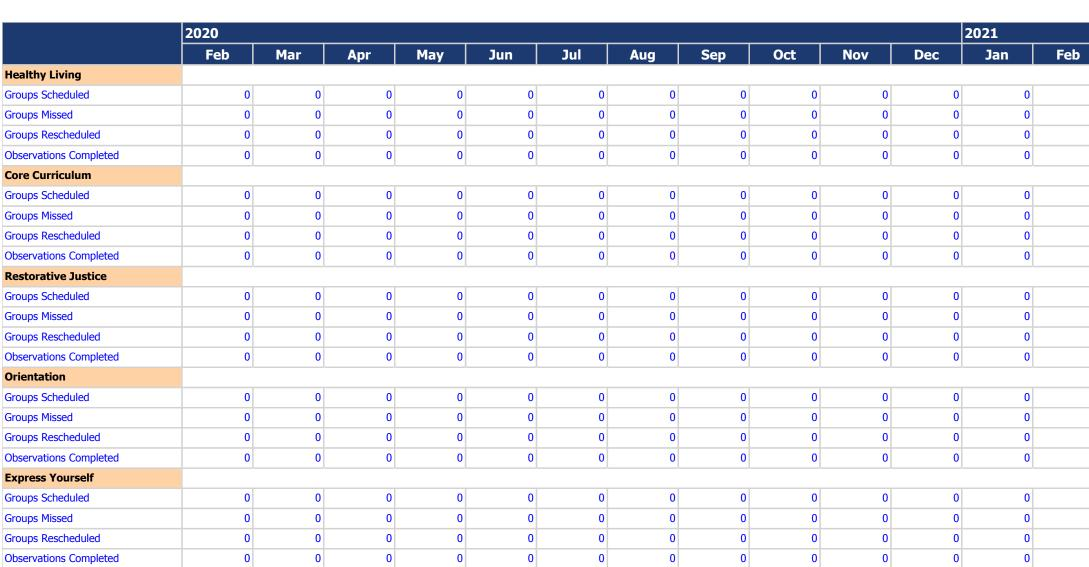


	2020											2021	
	Feb	Mar	Apr	May	Jun	Jul	Aug	Sep	Oct	Nov	Dec	Jan	Feb
Groups Missed	0	0	0	0	0	0	0	0	0	0	(0 0	
Groups Rescheduled	0	0	0	0	0	0	0	0	0	0	(0 0	
Observations Completed	0	0	0	0	0	0	0	0	0	0	(0 0	
BPT Intervention Groups													
Anger Control									·				
Groups Scheduled	0	0	0	0	0	0	0	0	0	0	(0 0	
Groups Missed	0	0	0	0	0	0	0	0	0	0	(0 0	
Groups Rescheduled	0	0	0	0	0	0	0	0	0	0	(0 0	
Observations Completed	0	0	0	0	0	0	0	0	0	0	(0 0	
Decisional Balance													
Groups Scheduled	0	4	4	5	4	1	0	0	0	0	() 0	
Groups Missed	0	0	0	0	0	0	0	0	0	0	(0 0	
Groups Rescheduled	0	0	0	0	1	0	0	0	0	0	(0 0	
Observations Completed	0	0	0	0	0	0	0	0	0	0	() 0	
Social Skills													
Groups Scheduled	0	0	0	0	0	0	0	0	0	0	() 0	
Groups Missed	0	0	0	0	0	0	0	0	0	0	(0 0	
Groups Rescheduled	0	0	0	0	0	0	0	0	0	0	(0 0	
Observations Completed	0	0	0	0	0	0	0	0	0	0	(0 0	
ABC Model													
Groups Scheduled	0	0	0	0	0	0	0	0	0	0	() 0	
Groups Missed	0	0	0	0	0	0	0	0	0	0	(0 0	
Groups Rescheduled	0	0	0	0	0	0	0	0	0	0	(0 0	
Observations Completed	0	0	0	0	0	0	0	0	0	0	(0 0	
SBTP Intervention Groups	:												



COMPSTAT DJJ Statistical Report - 13 Month Data Analysis 13 Month as of 05-06-2021

Location(s): Pine Grove Youth Conservation Camp

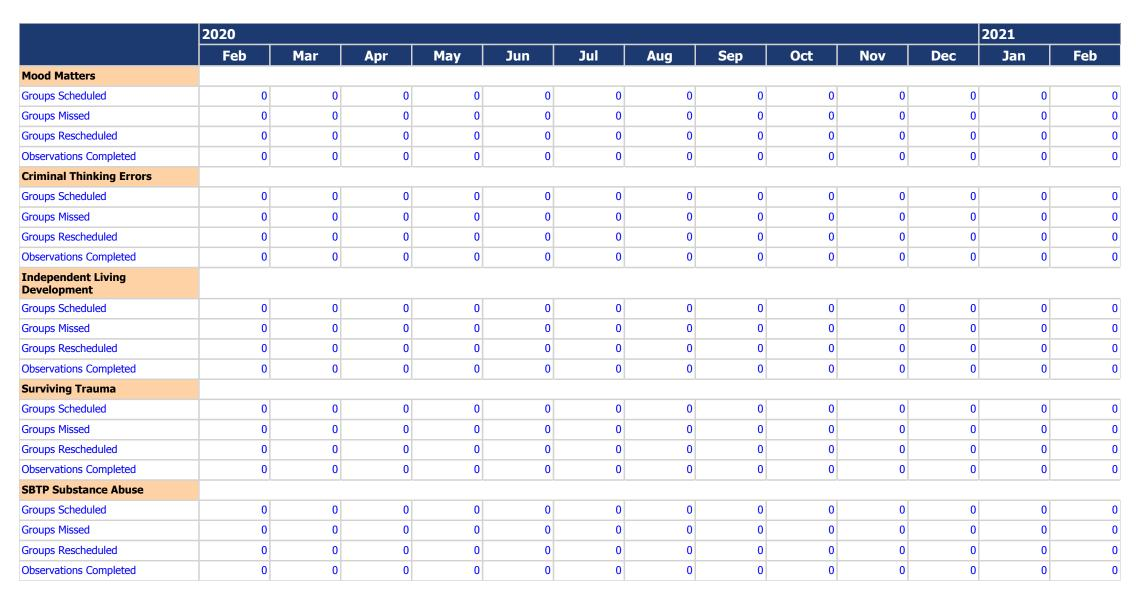






COMPSTAT DJJ Statistical Report - 13 Month Data Analysis 13 Month as of 05-06-2021

Location(s): Pine Grove Youth Conservation Camp

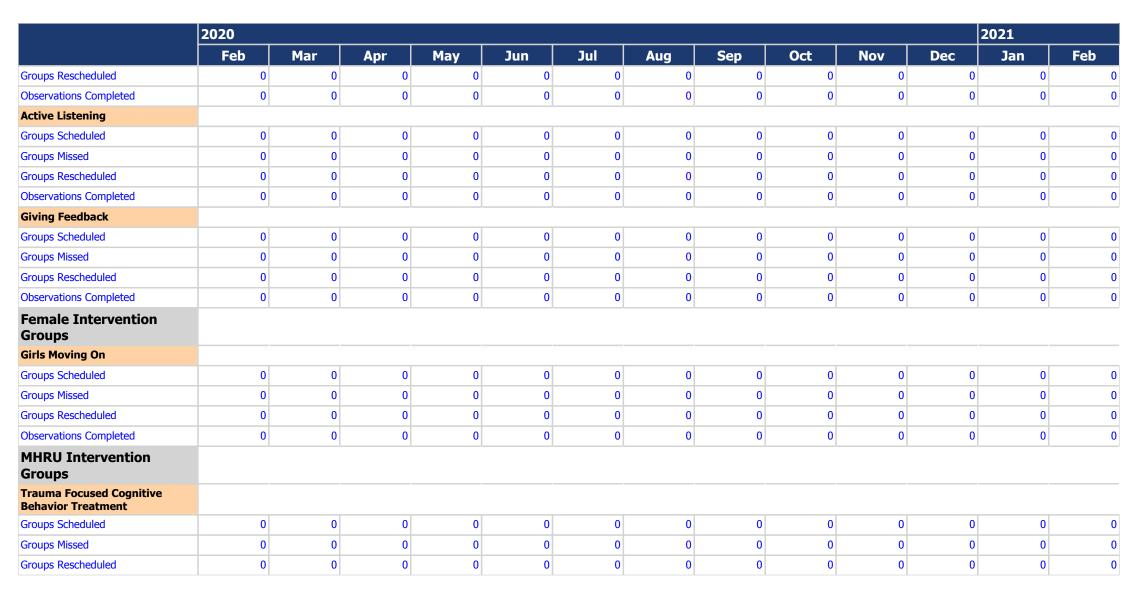






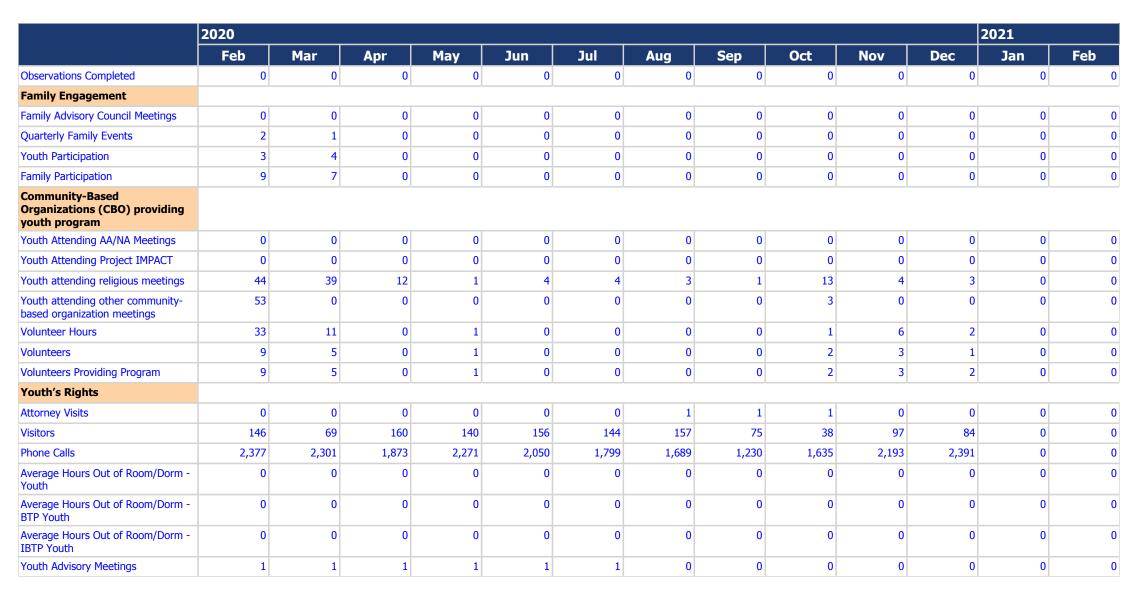
	2020											2021	
	Feb	Mar	Apr	May	Jun	Jul	Aug	Sep	Oct	Nov	Dec	Jan	Feb
SBTP Anger Control													
Groups Scheduled	0	0	0	0	0	0	0	0	0	0	0	0	
Groups Missed	0	0	0	0	0	0	0	0	0	0	0	0	
Groups Rescheduled	0	0	0	0	0	0	0	0	0	0	0	0	
Observations Completed	0	0	0	0	0	0	0	0	0	0	0	0	
Intake Intervention Groups													
Goal Setting													
Groups Scheduled	0	0	0	0	0	0	0	0	0	0	0	0	
Groups Missed	0	0	0	0	0	0	0	0	0	0	0	0	
Groups Rescheduled	0	0	0	0	0	0	0	0	0	0	0	0	
Observations Completed	0	0	0	0	0	0	0	0	0	0	0	0	
Decisional Balance													
Groups Scheduled	0	0	0	0	0	0	0	0	0	0	0	0	
Groups Missed	0	0	0	0	0	0	0	0	0	0	0	0	
Groups Rescheduled	0	0	0	0	0	0	0	0	0	0	0	0	
Observations Completed	0	0	0	0	0	0	0	0	0	0	0	0	
Cognitive Behavioral Treatment (CBT)													
Groups Scheduled	0	0	0	0	0	0	0	0	0	0	0	0	
Groups Missed	0	0	0	0	0	0	0	0	0	0	0	0	
Groups Rescheduled	0	0	0	0	0	0	0	0	0	0	0	0	
Observations Completed	0	0	0	0	0	0	0	0	0	0	0	0	
Thinking Reports													
Groups Scheduled	0	0	0	0	0	0	0	0	0	0	0	0	
Groups Missed	0	0	0	0	0	0	0	0	0	0	0	0	















Data Analysis 13 Month as of 05-06-2021 Location(s): Pine Grove Youth Conservation Camp

2020



	2020											2021	
	Feb	Mar	Apr	May	Jun	Jul	Aug	Sep	Oct	Nov	Dec	Jan	Feb
Youth Grievance System (PbS J2)													
Emergency	0	0	0	0	0	0	0	0	0	0	0	0	0
Staff Misconduct	0	0	0	0	0	0	0	0	0	0	0	0	0
Medical	0	0	0	0	0	0	0	0	0	0	0	0	0
Unaccounted For	0	0	0	0	0	0	0	0	0	0	0	0	0
Youth	0	0	0	0	0	0	0	0	0	0	0	0	0
Religious Services Provided by DJJ Staff													
Catholics	3	2	1	3	0	1	3	0	2	2	1	0	0
Protestant	2	1	1	0	0	0	0	0	1	2	0	0	0
Jewish	0	0	0	0	0	0	0	0	0	0	0	0	0
Islam/Muslim	0	0	0	0	1	2	1	3	4	4	4	0	0
Native American	2	0	0	0	0	0	1	0	0	1	0	0	0
Other	1	1	0	0	0	0	0	0	0	0	0	0	0
Victim's Rights													
Total number of victims at hearings	2	0	1	0	0	0	0	0	0	1	0	0	0
Alternative Programs (e.g. BTP)													
Population	0	0	0	0	0	0	0	0	0	0	0	0	0
Average Length of Stay	0	0	0	0	0	0	0	0	0	0	0	0	0
Treatment Intervention Program (TIP)													
Population	0	0	0	0	0	0	0	0	0	0	0	0	0
Average Length of Stay (In Hours)	0	0	0	0	0	0	0	0	0	0	0	0	0
Government Code 12525.2 (AB 71)													
Civilians Shot by Peace Officers	0	0	0	0	0	0	0	0	0	0	0	0	0





	2020	_		_	_			_		_		2021	
	Feb	Mar	Apr	May	Jun	Jul	Aug	Sep	Oct	Nov	Dec	Jan	Feb
Peace Officers Shot by Civilians	0	0	0	0	0	0	0	0	0	0	0	0	0
Use of Force by a Peace Officer Causing SBI	0	0	0	0	0	0	0	0	0	0	0	0	0
Use of Force by a Civilian Causing SBI	0	0	0	0	0	0	0	0	0	0	0	0	0